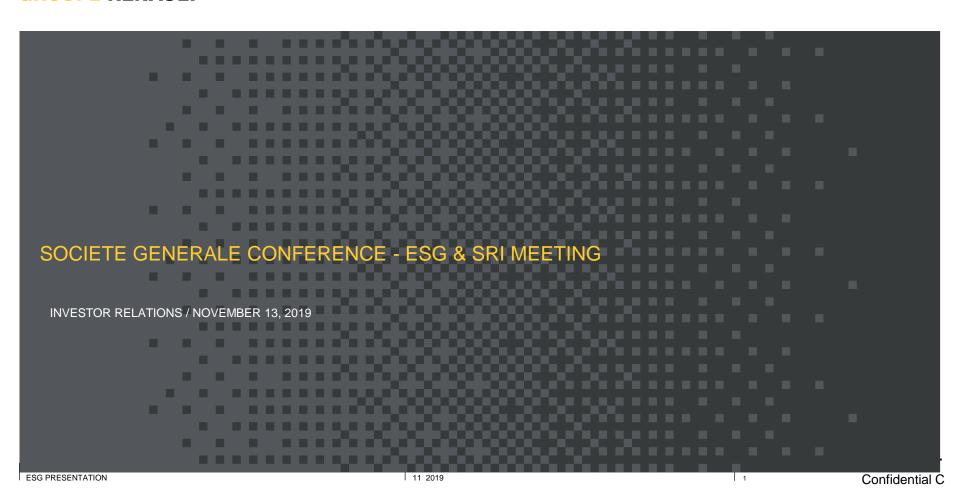
GROUPE RENAULT





GROUPE RENAULT

ESG PRESENTATION 11 2019

BOARD PRESENTATION

18 Directors

Directors
appointed by the Annual General Meeting, including

Directors appointed upon proposal of Nissan

◀ Director appointed upon proposal of the employee shareholders

Director appointed upon proposal of the French State

Director designated by order, as representative of the French State

Directors elected by employees

71.4%

Independent Directors * (vs. 66.7% in 2018)

57.7

Average Age (vs. 58.3 in 2018) 46.7%

Women ** (vs. 43.7% in 2018)

3.4

Average Seniority (vs. 4.4 in 2018)

^{*} Excluding the Directors representing employees and the Director representing employee shareholders.

^{**} Excluding the Directors representing employees.

BOARD PRESENTATION



Jean-Dominique Senard Chalman of the Hoard of Directors



Catherine Barba independent director



Offices and others functions

Offices and others functions

> Offices and others functions Thomas Courbe Director appointed upon proposal of the French State



Marie-Annick Darmaillac independent director

Frédéric Barrat

Director elected by employees

Offices and others functions



Offices and others functions Thierry Derez Independent director

Miriem Bensalah Chagroun

Independent director



Pierre Reuriot Food Independent Clinador

Offices and others functions



Richard Gentil Director elected by employees



Offices and others functions Benoît Osterlag Director elected upon proposal of the



Offices and others functions Eric Personne Director elected by employees.



Offices and others functions



Olivia Ronghong Qiu ndependent director



Offices and others functions

employee shareholders

Offices and others functions





Yu Serizawa Director appointed upon proposal of Nessan



Pascale Sourisse Independent director



Patrick Thomas school desperated



Offices and others functions



Martin Vial Director designated by the French State

Offices and others functions



Annette Winkler recorded decider



Yasuhiro Yamauchi Director appointed upon proposal of Nessan



Offices and others functions




> Offices and others functions



BOARD COMMITTEES

AUDIT, RISKS AND COMPLIANCE COMMITTEE



(*): Excluding the director representing employee shareholders

Main duties

- audit of the financial statements and financial information;
- selection and monitoring of the Statutory Auditors' performance;
- monitoring the effectiveness of internal control and audit systems and procedures;
- monitoring the effectiveness of systems and procedures assessing the risks of the Group.

STRATEGY COMMITTEE



Independence

66.7%°

Main duties

Independence

80%

- regularly reviews the overall strategy of the Group and the Alliance, including:
- mergers/acquisitions and agreements that have a material impact on the strategy of the Group and the Alliance;

(*): Excluding the director representing employees and the director representing employee shareholders

- product and technology development strategy;
- competitiveness of production sites and of their supplier base;
- growth, financial and geographical expansion strategy.

GROUPE RENAULT Confidential C

ESG PRESENTATION 11 2019

BOARD COMMITTEES

GOVERNANCE AND COMPENSATION COMMITTEE



ETHICS AND CSR COMMITTEE



Independence

66.7%°

Main duties

- selection of directors and composition of Committees;
- preparation of the succession plan for the senior executive officers;

(*): Excluding the director representing employees

- ensures proper operation of the Board and of the governing bodies and compliance with corporate governance rules;
- recommendations to the Board on the compensation of senior executive officers and directors.

Main duties

- ensures sufficient commitment in terms of extra-financial compliance, ethics and environmental and social responsibility;
- examines Group's policies, reference texts and charters;
- review and assessment of procedures for reporting and controlling non-financial indicators;
- promotes ethics rules within Group entities;
- examines human resources policies.

Independence

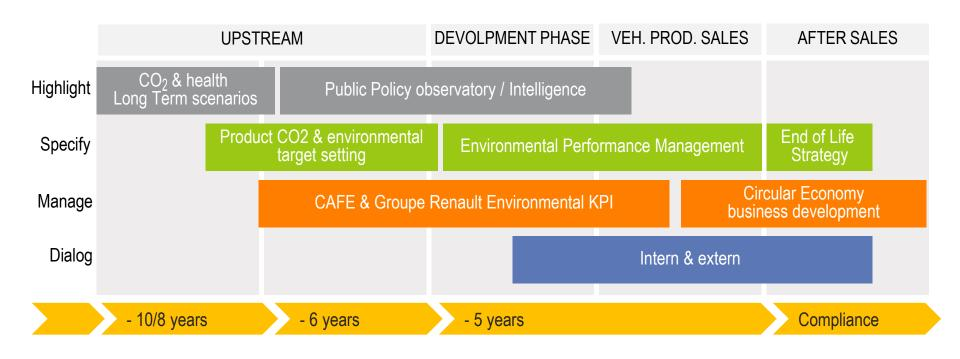
75%°



GROUPE RENAULT

ESG PRESENTATION 11 2019

THE STRATEGIC ENVIRONMENTAL PLANNING MANAGES ENVIRONMENTAL PERFORMANCE FROM UPSTREAM TILL RECYCLING



ENVIRONMENTAL STAKES, MARKET & STAKEHOLDERS PRESSURE ARE CHALLENGING OEM'S COMPLIANCE & COMPETITIVENESS

3 MAJOR ENVIRONMENTAL STAKES CHALLENGING...



Climate

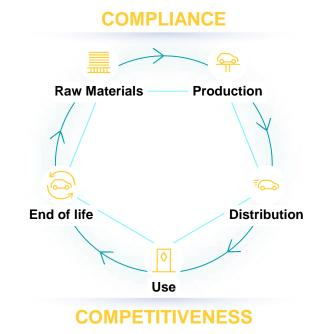




City & Health

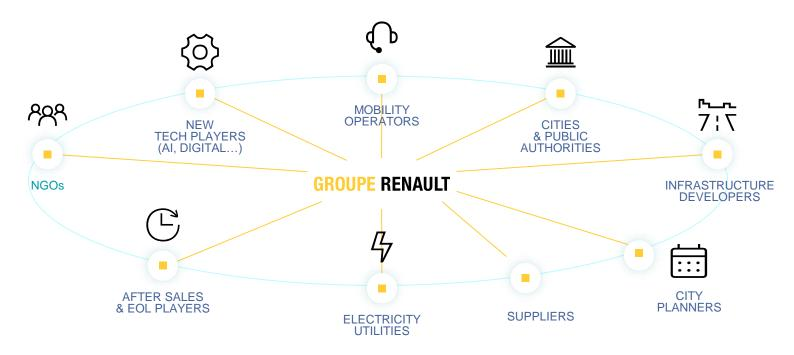


...THE AUTOMOTIVE INDUSTRY LIFE CYCLE



ENVIRONMENTAL STRATEGY EFFICIENCY REQUIRES TO INTERACT WITH A LARGE AND EVOLVING ECOSYSTEM

STRATEGIC ENVIRONMENT MUTATION (NEW COMPETITORS, NEW PARTNERS)



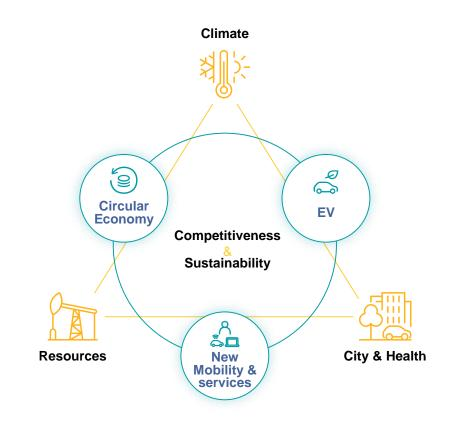
THE 3 ENVIRONMENTAL STAKES ADRESSED THROUGH 3 STRATEGIC LEADERSHIP AMBITIONS FOR COMPETITIVENESS & SUSTAINABILITY

- 3 environmental stakes challenge automobile industry & reshape the market
- 3 strategic leadership ambitions able to enhance innovation and transformation

ONE KPI to measure progress:

CARBON FOOTPRINT -25%

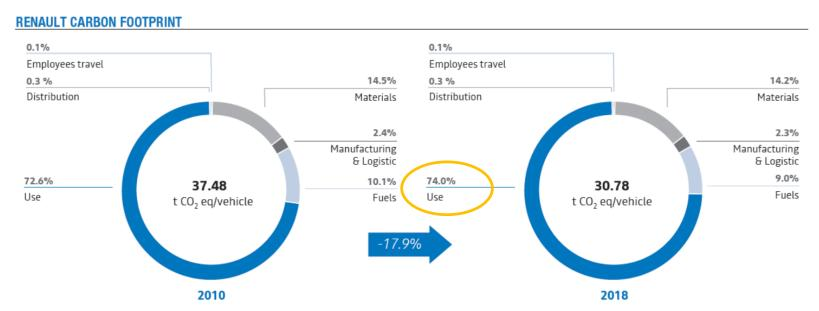
(2022/2010 PER VEH SOLD) IN LINE WITH COP21 2DS OBJECTIVE



CARBON FOOTPRINT: ONE KPI FOR OVERALL GLOBAL PROGRESS

CARBON FOOTPRINT -25%

(2022/2010 PER VEH SOLD) IN



Scope: All passenger cars and light commercial vehicles registered under the Renault, Dacia, Alpine and Renault Samsung Motors brands worldwide.

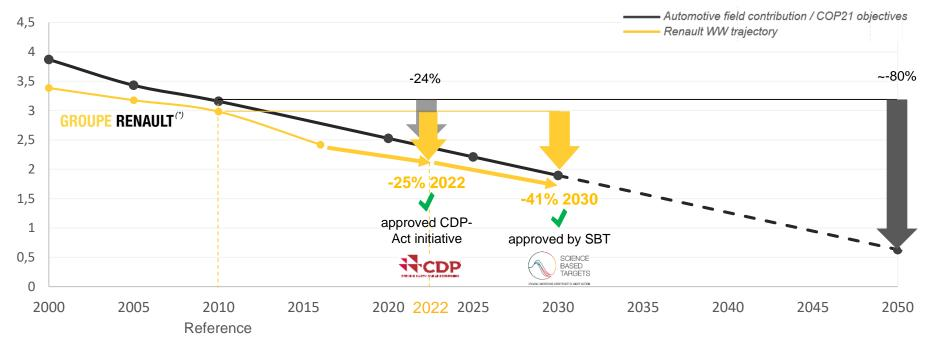
12



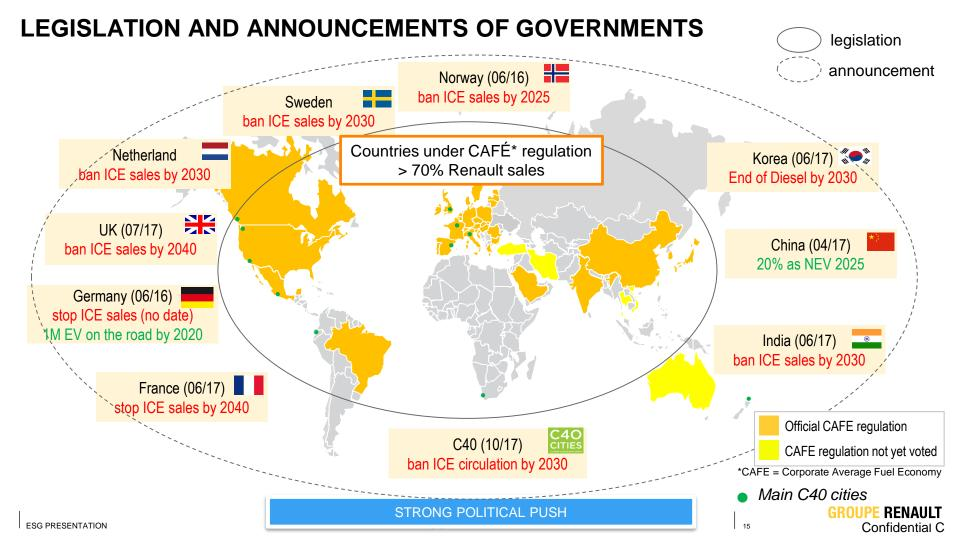
REDUCING CO₂ EMISSIONS DURING VEHICLE USE

GROUPE RENAULT ON TRACK FOR ITS CONTRIBUTION TO COP21 TARGET

Renault's target (Worldwide WtW tCO2eq / veh sold / yr)

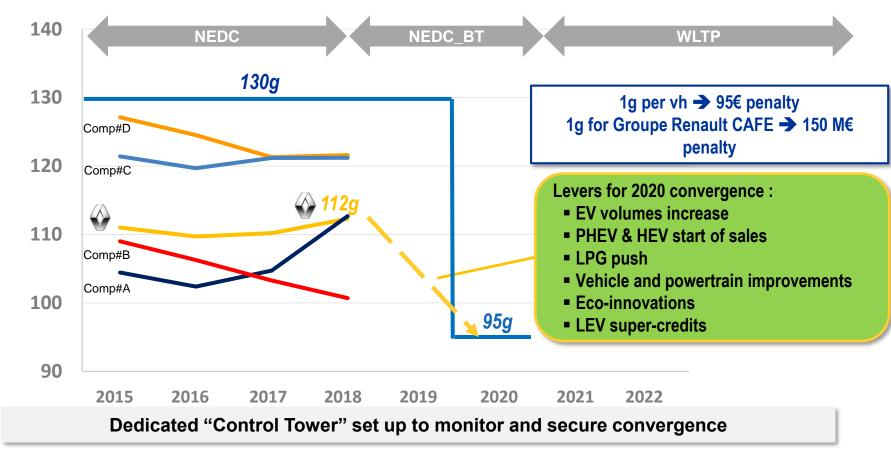


(*) Scope: passenger cars and light commercial vehicles registered under the Renault, Dacia, Alpine and Renault Samsung Motors (RSM) brands, worldwide.



FOCUS: CAFE IN EUROPE





LEVERS: NEW TECH DEVELOPMENTS

POWERTRAIN



Electric powertrain: 100% Renault



e-Tech hybrid and e-Tech plug-in hybrid (respectively ~ -20% et ~ -70% CO₂ vs comparable ICE)



Powertrain improvements

VEHICLE RANGE





Vehicle renewals

(-5% à -10% CO₂ vs previous model)

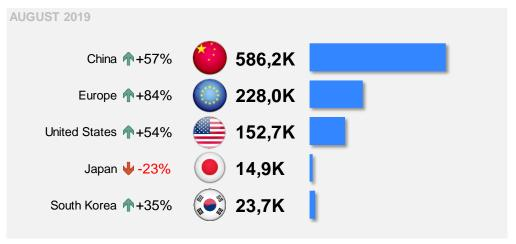
In 2022 50% of the range will be electrified

ZE E-TECH

EV MARKETS YTD (AUGUST 2019)

Only battery electric vehicles PC + LCV EUROPE = SIM | CHINA = CPCA | REST = JATO CHINA : excluding low speed BEV's Excludes BMW i3 REX and Twizy (except for Korea)





Europe data : SIM-BI4 figures, Data out of Europe : JATO figures evolutions are versus YTD 2018

11 2019

RENAULT BUILT A COMPETITIVE ADVANTAGE THANKS TO 10 YEARS OF ELECTRIC VEHICLE EXPERIENCE

FIRST MOVER WITH A COMPLETE EV LINE UP 10 YEARS EV EXPERIENCE 30,000 PEOPLE EV TRAINED **TECHNICAL EXCELLENCE** 100% TRAINED DEALERS **ZOE** FLINS e-Motor CLEON Kangoo ZE MAUBEUGE Battery pack TECHNOCENTRE

CUSTOMER SATISFACTION

- NEW ZOE: **395 km WLTP** (52kWh battery, 2019)
- ZOE >90% customer recommendations
- ~250K customers



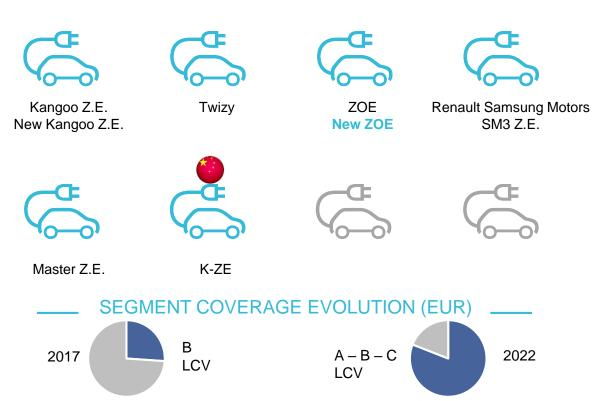
EV LEADER IN EUROPE



(@end June 2019)

8 ELECTRIC VEHICLES IN 2022 (NEW MODELS + RENEWALS)

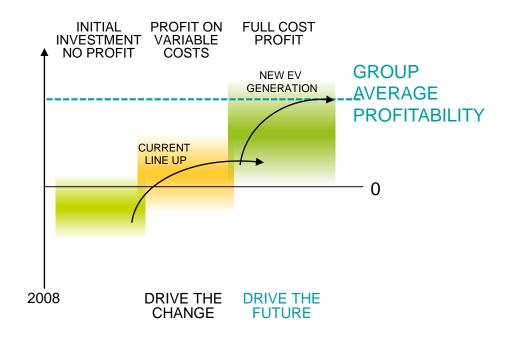




+44% ZOE sales in Europe (ku) **NEW ZOE** Complete new interior design **New upholstery** New A-IVI MMI **New ADAS** from recycled (safety / parking / E-PKB) 10 inch TFT cluster materials 2016 **Full LED head lights** with signature **Full LED rear lights** 100kw engine New wheels New 50kw DC charger New front facia Rear disc brakes and new body colors ZOE **LED** front fog lights New technology **Assertive Design** New design New "B mode" New battery 52kWh* At the Forefront of EV regenerative braking *up to 395 km WLTP Improved performances performance High tech for All Confidential C

A ROBUST & PROFITABLE EV CORE BUSINESS BY 2022

THE OBJECTIVE



THE PLAN











CUSTOMER EXPECTATION FOR ISO PERFORMANCE & COMPETITIVENESS EV RENAULT WORK FOR AFFORDABLE ELECTRIC MOBILITY

COST BREAKTHROUGH 3D SCALABLE ALLIANCE PLATFORM



80% of volume based on Alliance EV 2020 platform

- -40% R&D entry ticket
- -30% production cost

New E-motor generation

TOTAL COST OF OWNERSHIP EV vs ICE

B-segment – 4 years – 12,000km/y Including reduction of incentives

Gasoline

(ref. base 100)

EV

- Battery cost decrease
- EV Residual Value improvement
- ICE enrichment vs regulation & taxes

2017 2021 2023

GROUPE RENAULT
Confidential C

11 2019

GENERATE VALUE FROM ENERGY & MOBILITY sectors NOW

SMART CHARGING



Pilot car charging to match electricity grid off peak prices

IMPACT

TCO reduction for customer

BATTERY SECOND LIFE



Connect clean energy to grid and buildings

IMPACT

Secure battery leasing business model Additional profit for OEM











THANK YOU